### Developing Standardized Testing for Trivalent Chrome Thickness



### **B08** Test Methods

Workgroup AC574 - WK74450\_B568-98(2014)



### TOPICS



**Review of Test Methods & Variables** 

**Initial Round Testing & Summary: Thickness Comparison** 

**Initial Round Testing & Summary: Alloy Composition** 

**Next Steps** 





## **Overview of Initiative**

Contributing factors: Industry shift to trichrome, alloy properties

### **Objective: USCAR/ASTM**

- To identify best practices for thickness determination of trivalent chromium deposits in decorative applications.
- Based on testing, modify existing ASTM Standards or create new standard(s) to meet the needs of decorative electroplating on multiple substrates.
- Additional information such as variables in electrolyte composition and current density will be useful for engineering and OEMs in their individual or manufacturer specifications.



#### **ASTM STANDARDS AFFECTED**

#### **TEST METHODS**

- ASTM-B-568 X-ray
- ASTM-B-504 Coulometric
- ASTM-B-556 Thin Chromium

#### **PLATING STANDARDS**

- ASTM-B-456 Electrodeposited Coatings of Copper Plus Nickel Plus Chromium and Nickel Plus Chromium
- ASTM-B-604 Decorative Electroplated Coatings of Copper Plus Nickel Plus Chromium on Plastics



## **Decorative Plating Layers-Hexavalent Chromium**

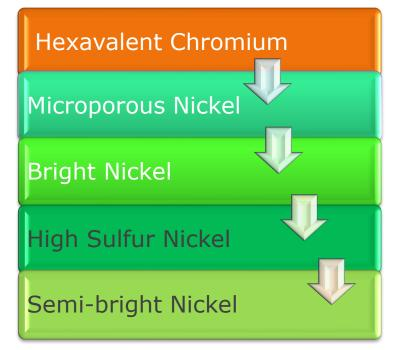
Chromium provides hard passive layer and white color

Microporous nickel provides porosity and prevents undercutting of the chromium layer

Sulfur containing Bright Nickel acts as the sacrificial layer

High sulfur nickel is anodic to bright and semi-bright layer

Semi-bright nickel layer prevents corrosion to substrate





## **Decorative Plating Layers-Trivalent Chromium**

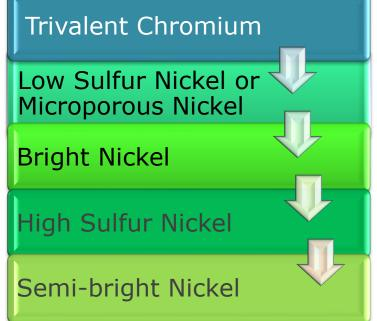
Chromium provides hard passive layer, white color and microporosity

Low Sulfur Strike prevents undercutting of the chromium layer

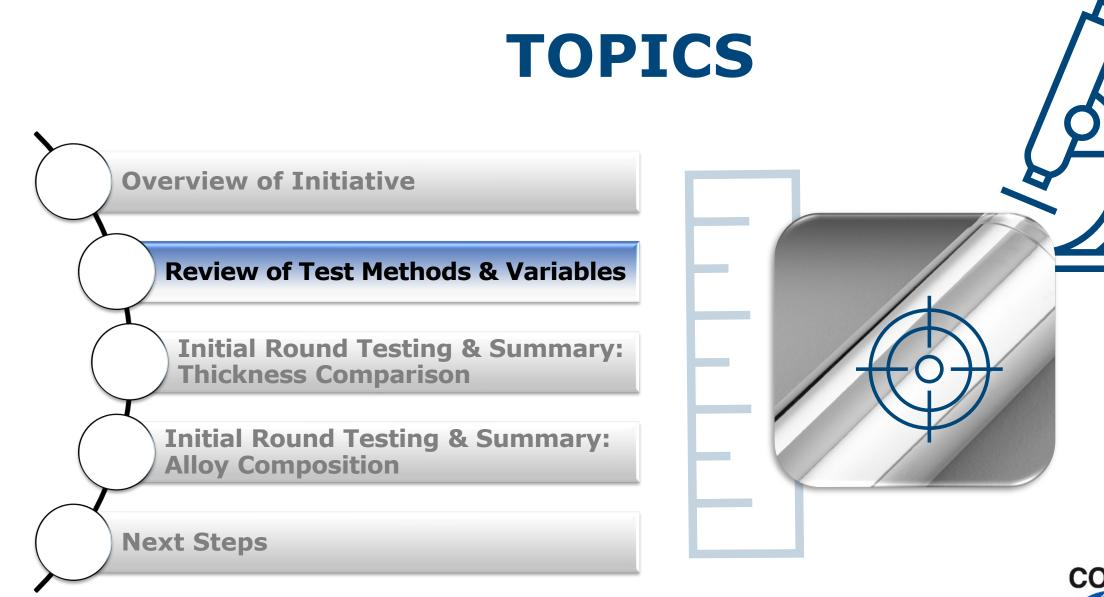
Sulfur containing Bright Nickel acts as the sacrificial layer

High sulfur nickel is anodic to bright and semi-bright layer

Semi-bright nickel layer prevents corrosion to substrate









## **Sample Preparation**

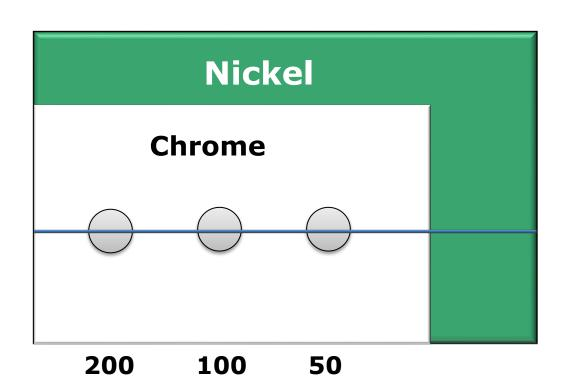
- 1. Test Specimens: All specimens were prepared by plating a steel hull cell with a uniform bright nickel layer, rinsing, then applying the chromium layer to provide different current densities. All samples were plated in same hull cell with air agitation.
- 2. Hull cells were first tested by X-RAY (ASTM-B-568), then tested in same spot with coulometric test.
- 3. The hull cell panels were then cut down the center of the dissolved area so SEM measurement could be made directly adjacent to the already tested area. Samples were then polished and examined using the SEM for final thickness measurement.
- 4. Two separate sample were retained in the same area for a surface measurement of composition, and finally sent out to Anton Parr for the Calotest, a destructive test method.



### HULL CELL PANEL DIAGRAM

#### **Tests Performed:**

- X-Ray
- Coulometric
- SEM
- Calotest (Pending)



#### **Trivalent Solutions:**

White Chloride Black Chloride 7.5 ml/L Black Chloride 17 ml/L



### **Thickness Test Methods**

- **ASTM-B-504** Measurement of Thickness of Metallic Coatings by the Coulometric Method
  - This is a destructive test that dissolves the chromium layer. This is the most common test method in industry.
- **ASTM-B-568** Measurement of Coating thickness by X-Ray Spectrometry
  - This is a non-destructive test that measures the thickness.
- **ASTM-B-748** Cross section by Scanning Electron Microscope
- Calotest This is a destructive test that wears through the chromium layer, then measures the thickness by the width in relation to the diameter of the wear ball.

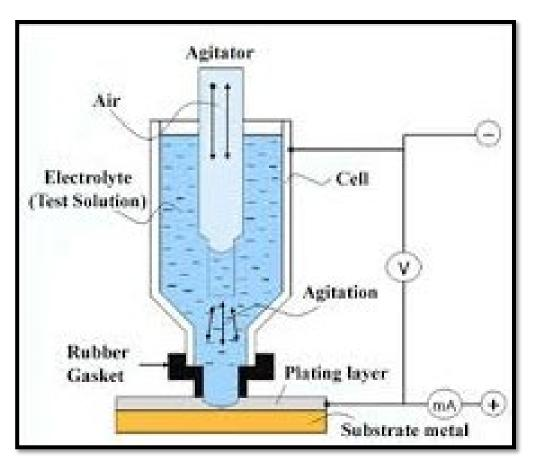


### **ASTM-B-504** Coulometric

#### Measurement of Thickness of Metallic Coatings by the Coulometric Method

This is a destructive test that dissolves the chromium layer.

Most common test method in the industry.

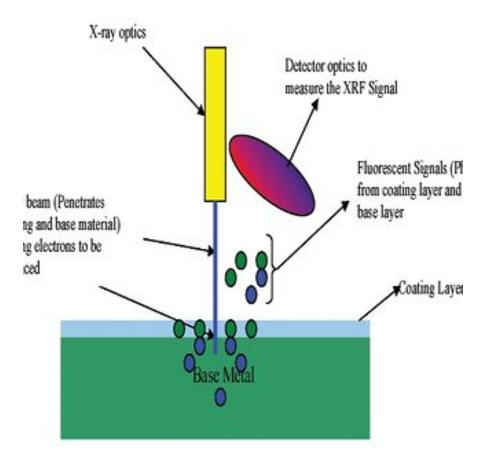




### ASTM-B-568 X-Ray


#### Measurement of Coating thickness by X-Ray Spectrometry

This is a non-destructive test that measures the thickness.





### **ASTM-B-748 Cross Section by SEM**



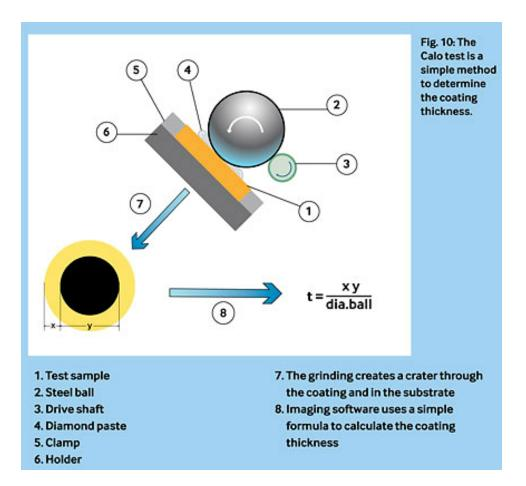


### CALOTEST

This is a destructive test.

A spherical ball wears through the coating.

The width of coating is then measured and combined with the diameter of the ball to yield a thickness value.





## TOPICS **Overview of Initiative Review of Test Methods & Variables Initial Round Testing & Summary: Thickness Comparison Initial Round Testing & Summary: Alloy Composition Next Steps**



#### White Trivalent Chromium Chloride Based

Thickness measurements in microns

Cr Type	Amp per ft <sup>2</sup>	X-Ray	Coulometric	ometric SEM Calotest		Factor X-ray to SEM
White	200	0.205	0.203	0.335	pending	1.63
	100	0.307	0.279	0.54/0.56	pending	1.75
	50	0.078	0.076	0.11	pending	1.41



#### Black Trivalent Chromium Chloride Based

Low Concentration Blackening Agent Thickness measurements in microns

Cr Type	Amp per ft <sup>2</sup>	X-Ray	Coulometric	SEM	Calotest	Factor X-ray to SEM
Black <b>7.5 ml/L</b>	200	0.128	0.127	0.202	pending	1.56
	100	0.137	0.178	0.241	pending	1.75
	50	0.032	0.051	0.060	pending	1.87



#### Black Trivalent Chromium Chloride Based

<u>Medium</u> Concentration Blackening Agent Thickness measurements in microns

Cr Type	Amp per ft <sup>2</sup>	X-Ray	Coulometric	SEM	Calotest	Factor X-ray to SEM
Black <b>17 ml/L</b>	200	0.085	0.102	0.255	pending	3
	100	0.098	0.127	0.330	pending	3.4
	50	0.033	0.051	0.141	pending	4.27



#### **Trivalent Chromium**

#### **Comparison of Factor X-Ray to SEM**

Chloride Based

Factor X-ray to SEM White	Factor X-ray to SEM Black 7.5 ml/L	Factor X-ray to SEM Black 17 ml/L
1.63	1.56	3
1.75	1.75	3.4
1.41	1.87	4.27

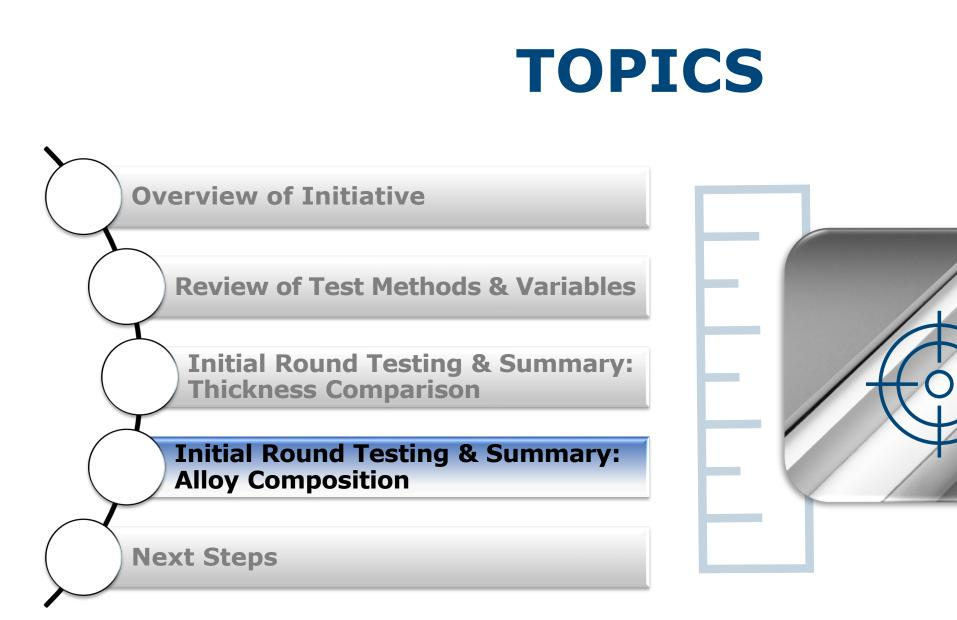




## Summary – Thickness Comparison

- 1) Initial SEM measurements yielded higher thickness values than x-ray and Coulometric testing.
- 2) Black trivalent electrodeposits yield an even greater disparity than white trivalent chromium electrodeposits.
- 3) Suppliers should provide factor when using x-ray or coulometric testing to provide applicators guidance on actual plating thickness.







#### **ALLOY COMPOSITION**

White Trivalent Chromium Chloride Based

Surface Shot - EDX

Sample Code	% C	% 0	% Cr	% Fe	% Ni	Total %
White C 100 ASF	2.71	1.83	91.99	3.47		100.00
	2.66	2.05	92.21	3.09		100.01
	2.62	1.64	93.83	1.90		99.99



#### **ALLOY COMPOSITION**

Trivalent Systems Black Chloride 7.5ml/L Surface Shot - EDX

Sample Code	% C	% 0	% S	% K	% Cr	% Fe	% Ni	Total %
Black <b>7.5 ml/L</b> 100 ASF	3.41	4.74	11.73	0.98	68.13	7.49	3.52	100.00
	3.58	4.63	11.66	0.93	67.31	7.59	4.30	100.00
	3.04	4.85	11.86	0.96	67.62	7.39	4.27	99.99



### **ALLOY COMPOSITION**

Trivalent Systems Black Chloride 17ml/L Surface Shot - EDX

Sample Code	% C	% 0	% S	% K	% Cr	% Fe	% Ni	Total %
Black <b>17 ml/L</b> 100 ASF	5.15	4.44	11.00	1.04	60.23	6.26	11.89	100.01
	5.15	4.89	11.00	1.27	59.96	6.47	11.25	99.99
	5.32	4.90	11.08	1.28	59.28	6.35	11.78	99.99



## **Summary – Alloy Composition**

- 1) Measurement of the alloy was affected by penetration through the chromium layer into the nickel layer. The decorative chromium thickness is too thin for this method. Thicker coatings will be needed to get accurate elemental composition information.
- 2) Further testing using EDX will require thickness >0.5 microns.





- Anton Parr is checking thickness as an optional destructive test method. Additional companies are being researched for this test.
- Based on the differences identified, we are setting up a round robin test phase, recruiting labs who can provide necessary thickness testing on known samples.
- Surveyed group to determine participants capabilities to assist.
- Plating large panels for distribution once round robin testing labs are identified.
- Upcoming B08.10 workgroup meeting in November.









# **Questions?**

Mark Schario *Executive Vice President* Columbia Chemical 330-225-3200

**OEM Interest and Questions can be sent to:** 

<u>mark.schario@columbiachemical.com</u> or <u>techquestions@columbiachemical.com</u>



